

## Legislative Advocacy Training February 4, 2023



## Normal process

- Someone has an idea ...
- They find a legislator to sponsor a bill.
- The sponsor gets the bill drafted.
- The bill is introduced.
- It goes to a committee in the Senate or the House Speaker for committee assignments.
- If it passes out of its assigned committees, it goes for a vote of the entire chamber body.
- It then crosses over to the other chamber to follow the same procedure.
- If it passes there, it goes to the governor for signature.



### Nuances

- Resolutions are only within a single chamber.
- Joint resolutions go through both chambers but rarely involve the governor.
- Constitutional Amendments (CA's) must go through both chambers, but do not go to the governor for signature.
- CAs end up on ballots for major statewide elections.
- Do Pass motion must be seconded, then voted upon.
- Do Pass motion with no recommendation is also seconded and voted on.
- Motion to table:
  - Does not require a second;
  - Is not debatable and supersedes other motions;
  - Usually kills the bill, but not always.



## How it works in New Mexico

- Follows the procedure but is heavily influenced by lobbyists and activists.
- Never assume you know where someone stands on an issue
  this can make the difference on an outcome.
- Your voice is CRITICAL to the process in changing minds.



### Leverage your voice

Respond to all Calls to Action (CTAs)

- BTNM: fully automated CTAs 15-30 seconds to respond
- Can automatically connect you for calls with a short script
- GOP County and state manual but important



## **Capitol Dress Code**

#### Recommended but not enforced for visitors:

Business attire that usually means:

- For Men: suit and tie, sports coat with tie, or long sleeve shirt with tie.
- For Women: Skirt, dress, pant suit, nice pants and top
- Saturday: jeans okay with same top code



# Your health at the Capitol

#### The Capitol is a Petrie dish of germs; Guard your health!

- Carry sanitizer and use it between handwashing.
- Never touch the walls, handrails, elevator button, or door handles, if possible.
  - Use your elbow or forearm when using the stairs;
  - Use an elbow or notebook to push buttons;
  - Use automatic door opener when possible.



## **Testimony Prep**

- Read and understand the bill.
- Know why you support or oppose and have personal stories that you can share.
- Your points can be and are better if personal.
- Know what others are saying and don't repeat what has already been said.



## **Meeting Legislators**

ALWAYS be polite and use their title of Senator or Representative

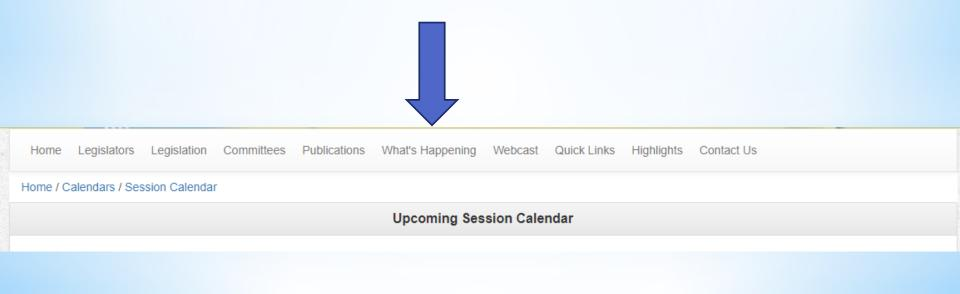
- Visit committee members in their offices and discuss bills or issues you care about.
- Hang out at the Chair's office and meet legislators on their way into the committee room.
- Prior to the start of the meeting, go to the Legislator's seat and introduce yourself.
- Always be kind and respectful that have a challenging job regardless of their position on bills and life.



## Find the Committee

Finding the right committee:

#### https://www.nmlegis.gov/Calendar/Session





## Finding the committee

#### Committee schedules at 'What's Happening'

House of Representatives	Senate
Floor	Floor
House Floor Calendar (PDF) - 1/27/2023 Last update: 1/26/2023 5:48:31 PM	Senate Floor Calendar (PDF) - 1/27/2023 Last update: 1/26/2023 7:08:25 PM
House Floor Calendar (HTML)	Senate Floor Calendar (HTML)
Committees	Committees
House Committee Schedule (PDF) - 1/27/2023 Last update: 1/26/2023 5:49:04 PM	SENATE JUDICIARY COMMITTEE PROCEDURES
House Education (PDF) - 1/27/2023 Last update: 1/27/2023 9:22:07 AM	Senate Committee Schedule (PDF) - 1/27/2023 Last update: 1/27/2023 9:25:45 AM



## **Committee Rules**

#### Make sure that pre-registration is not required

\*\*For public participation please click on the link https://us02web.zoom.us/j/3396422464, or via telephone at 1 346 248 7799, meeting ID: 339 642 2464. To provide written comments or to register to speak using zoom please email SRC.zoom@nmlegis.gov.



## In Person Testimony

- Make sure you're in the right committee by checking the schedule near the door.
- When they call for support or opposition on the bill, raise your hand to be recognized;
- When you are acknowledged, stand up, and speak clearly:
  - Madame/Mister Chair and members of the committee
  - My name is \_\_\_\_\_ and I represent \_\_\_\_\_ with \_\_\_\_ people
  - And I support/oppose bill XYZ because \_\_\_\_\_. State your reasons without repeating what others have said.
  - I urge you to vote for/against this bill.
  - When you're done, say 'Thank you' and sit down.



## After you speak

- Stay there and listen to other participants and committee members
- Make notes of important points and who said it
  - This information might by useful for future legislative discussions
  - It might be useful for future campaigns
- Note the vote



### **Online Testimony**

#### Find the right committee: Same process as in person

https://www.nmlegis.gov/Calendar/Session



# Connecting to testify

#### **Online Testimony:**

• Make sure you've got the right Zoom link.

Meeting may be viewed via Webcast at www.nmlegis.gov (Click on the Webcast tab and select Senate Health & Public Affairs Committee). For public participation we have been advised that you can please click the link below to

join the zoom webinar <u>https://us02web.zoom.us/j/9124526531</u> or via telephone +12532158782, webinar ID:9124526531



## **Committee Rules**

#### Make sure that pre-registration is not required

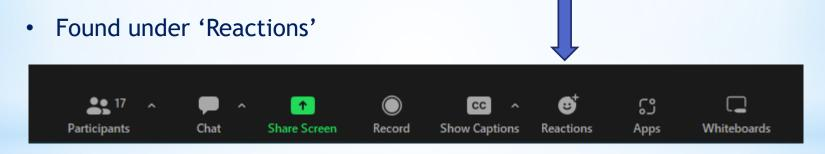
\*\*For public participation please click on the link https://us02web.zoom.us/j/3396422464, or via telephone at 1 346 248 7799, meeting ID: 339 642 2464. To provide written comments or to register to speak using zoom please email SRC.zoom@nmlegis.gov.



## Make your presence known

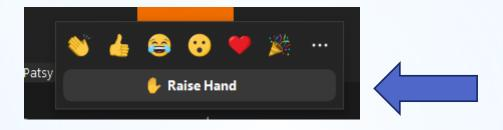
#### **Online Testimony:**

- When your bill is called, listen carefully if they are taking support/opposition.
- Be ready to press the 'raise hand' icon at the bottom of the screen.

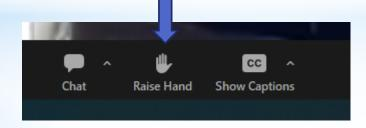




• This is what you see when you click 'Reactions'.



- If you click the wrong one, just click again and it will go away.
- Sometimes, it looks like this:





## **Online testimony**

- When they call for support or opposition, raise your hand to be recognized in the group recognized.
- When you are acknowledged, hit the 'Unmute' button that should pop up in the middle of the screen, speak clearly:
  - Madame/Mister Chair and members of the committee
  - My name is \_\_\_\_\_ and I represent \_\_\_\_\_ with \_\_\_\_ people
  - And I support/oppose bill XYZ
  - Because \_\_\_\_\_\_. (State your reasons without repeating what others have said.)
  - I urge you to vote Yes/No on this bill.
  - When you're done, say 'Thank you'.





Online testimony:

- They will usually lower your hand when you're finished speaking but check to assure that is done.
- They will usually mute you but be careful what you say until you are sure your mic is off!



## Finish the job

Online testimony:

- Stay online and listen to other participants and committee members
- Make notes of important points and who said it
  - This information might by useful for future legislative discussions
  - It might be useful for future campaigns
- Note the vote



## Questions